## **Energy Storage Solutions Program Enrollment Guidance**

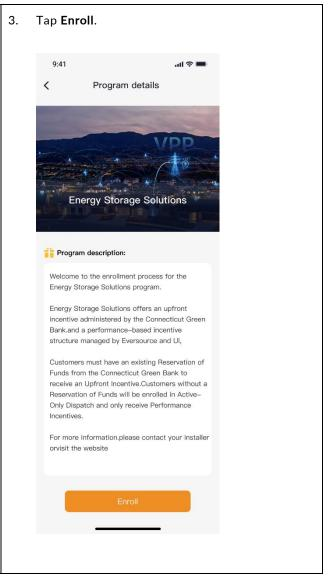
FranklinWH customers may enroll in the Energy Storage Solutions Program through the FranklinWH App.

The enrollment steps are described below.

1. Log into FranklinWH App with the homeowner account.

 On your energy home screen, tap Settings > Virtual Power Plant (VPP) to begin enrollment.

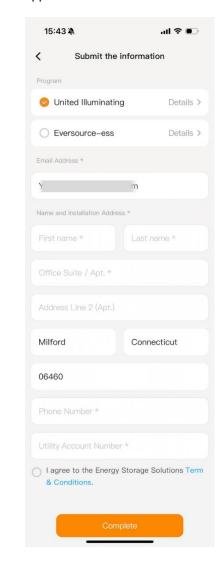




 Check or input your personal info in the Submit the information page.

You need to review and then select the button to agree to the Terms & Conditions.

Then tap **Complete** to submit the application.



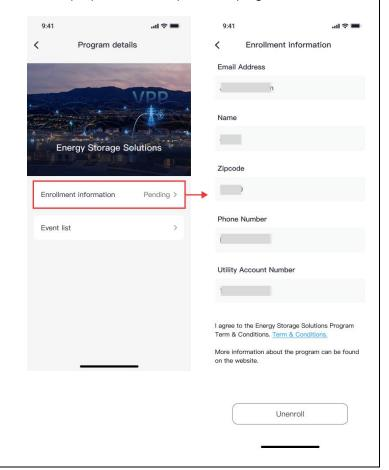
5. You will receive a notification once the application has been successfully submitted.

"Thank you for applying to the Energy Storage Solutions VPP program. You will receive an email or message in-app with your application status within the next 2 weeks."

The **Enrollment information** status in the **Program details** page will be **Pending**.

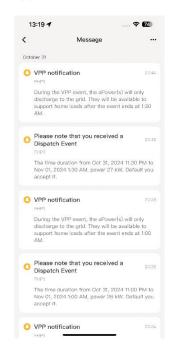
Tap the **Enrollment information** bar to enter the **Enrollment information** details page and check the submitted information.

You may tap **Unenroll** to opt out the program if needed.

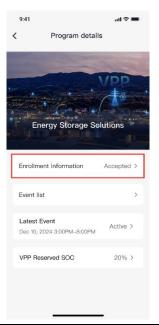




 A notification will be sent once the utility has reviewed the application.



The Enrollment information status will chang to Accepted or Rejected, depending on the result.



7. 24 hours prior to an event, you will receive a notification informing you of event times and power to be supplied to the grid.

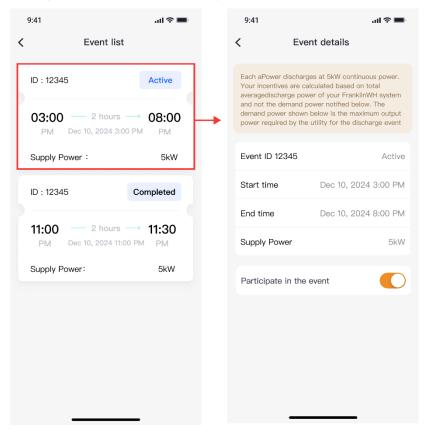
## Example:

"Join the [Program Name] export period from [Date][Time] to [Time], power xx kW.

Participate in event set to Active."

Tap the **Event list** bar in **Program details** page (shown in the previous step) to enter **Event list** page. Select the specific event to check the event details.

Participate in the event is enabled by default.



For more information, please visit the <u>Energy Storage Solutions website</u> or contact your installer.